

Typical pricing per hectare for horticulture properties

Typical land area for horticulture properties sold

5ha - 13ha

Total land area of horticulture properties sold

2,585ha

1st April 2021 - 31st March 2022

The horticulture property market in 60 seconds

Biggest trends

Strong return on crops

Maturing production and sound Orchard Gate Returns (OGR) have maintained confidence in the market. Strong performance of G3 SunGold Kiwifruit (together with license scarcity) has continued to drive major gains in the value of G3 SunGold blocks.

Growth in cross sector buyers

Buyer interest remains from syndicates, corporates, and existing operators together with an increase in buyers from non-horticulture backgrounds. There has been a growth in buyers driven by change in lifestyle, attracted by the ability to outsource operations enabling a reasonably passive income stream.

Two tier market

Syndicates and corporates are willing to pay for scale with focus on larger production blocks (generally above six canopy hectares). This has created a value gap relative to smaller blocks where syndicates and corporates are less active.

Outlook for the next 12 months

Opportunity in wider horticulture



Suppressed OGR for avocados in recent seasons demonstrates the cyclical nature of commodities. Improved return forecast this season suggests recovery is likely. Lessons from other sectors (e.g. dairy downturn of 2015/2016) suggest excellent buying opportunity in the existing market alongside developing Asian market.

Restrictions on G3 SunGold Kiwifruit licensing

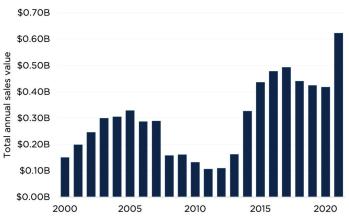
 \bigcirc

License restrictions this season (350-hectares available versus previous 700-hectares) together with restrictions on bid sizes has further driven scarcity resulting in new record auction prices for new licenses. Constrained supply of licenses will help protect OGR in the longer term.

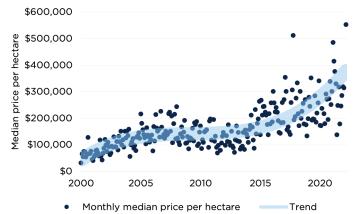
Higher operational costs balanced by revenue

Increases in labour in recent years have been balanced by improved OGR across all kiwifruit varieties. Returns for both Hayward Green and the new Ruby Red are expected to benefit from the market access created by the G3 SunGold.

Annual value of sales



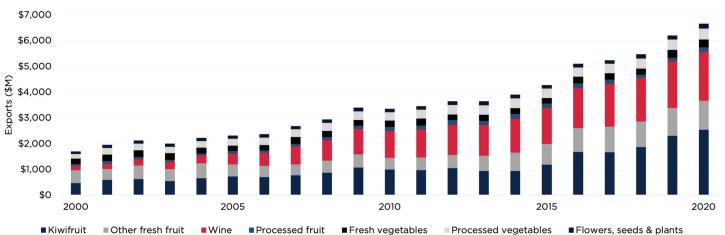




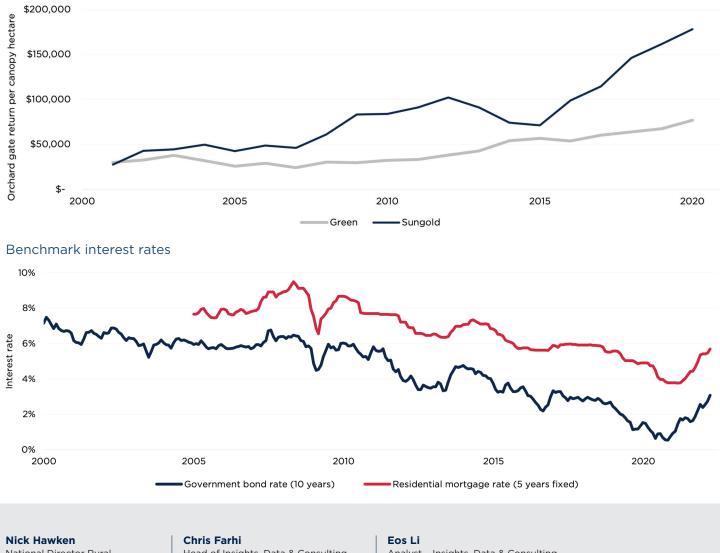
Horticulture properties. "Typical" levels based on lower and upper quartiles (middle 50% of the market). They do not represent the minimum or maximum rates in the market.

Market indicators

Horticulture exports



Orchard Gate Return (OGR) per hectare for Zespri Kiwifruit



National Director Rural nick.hawken@bayleys.co.nz

BAYLEYS REAL ESTATE LTD, AUCKLAND CENTRAL, LICENSED UNDER THE REA ACT 2008

Chris Farhi Head of Insights, Data & Consulting chris.farhi@bayleys.co.nz Eos LI Analyst - Insights, Data & Consulting eos.li@bayleys.co.nz

This publication is prepared by Bayleys Insights & Data. All opinions, statements and analyses expressed are based on information from sources which Bayleys Realty Group believes to be authentic and reliable. Bayleys issues no invitation to anyone to rely on the information contained herein and intends by this statement to exclude liability for any such opinions, statements and analyses. All content is copyright Bayleys Realty Group 2022 and may not be reproduced without expressed permission.

0800 BAYLEYS bayleys.co.nz/insightsanddata





ALTOGETHER BETTER

Residential / Commercial / Rural / Property Services