


Insights & Data 🔎



Mid-range pricing per hectare for horticulture properties

\$173K - \$339K

Mid-range land area for horticulture properties sold

5ha - 10ha

Total land area of horticulture properties sold

913ha

1 July 2021 - 30 June 2022

The horticulture property market in 60 seconds

Biggest trends

000

Returns on crops soften this season

Maturing production and sound Orchard Gate Returns (OGR) have built confidence in the market, with strong performance of G3 SunGold Kiwifruit over the 2018-2021 seasons. Fruit quality and packout yields have impacted returns this past season.

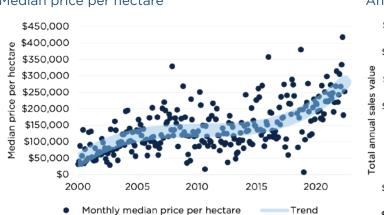
Cross sector buyers remain

Buyer interest remains from syndicates, corporates, and existing operators together with an increase in buyers from non-horticulture backgrounds. Ability to outsource operations provides a reasonably passive income stream.

Water is the winner

Without stating the obvious, those with (long term) water access are the winners. Managing expiring consents and the "use it or lose it" approach by regional councils is often critical to preserving production and value of orchard land.

Median price per hectare



Outlook for the next 12 months

Margins squeezed



While horticulture remains one of the higher returning rural sectors, the hangover of supply chain disruptions and labour shortages experienced this past season, along with rising operating costs onorchard, are expected to squeeze margins.

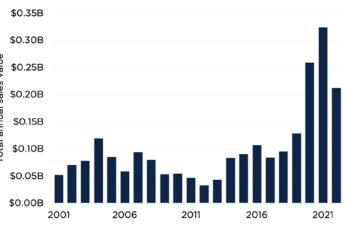
Values expected to soften after a big boost

Prices for kiwifruit orchards are expected to soften after several year-on-year gains. Sale processes are generally taking longer as buyers undertake more due diligence and time to understand seasonal conditions. Price expectations amongst buyers have softened relative to early 2022, however prices remain elevated compared to pre-pandemic levels.

Opportunity in wider horticulture

The cyclical nature of commodities has impacted avocado OGR. With the industry developing further access to the Asian marketplace this provides buying opportunity.

Annual value of sales



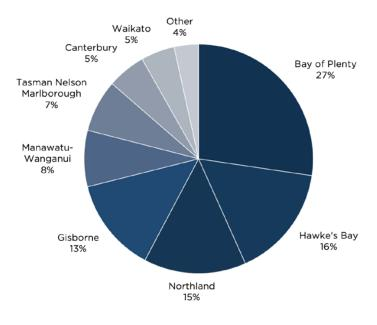
Data: CoreLogic. Horticulture excluding vineyards. "Mid-range" levels based on lower and upper quartiles (middle 50% of the market). They do not represent the minimum or maximum rates in the market, and are based on total land area inclusive of any buildings, improvements and infrastructure. Annual value of sales for each year above are for the 12 months to 30 June.

Market indicators (2022)

Average price per hectare by region



Total land area sold by region



Regional market indicators

	Mid-range price per hectare		Total land area sold	
Region	2021	2022	2021	2022
Northland	\$94,640 - \$271,647	\$156,329 - \$332,928	416	132
Auckland	\$161,003 - \$356,295	\$171,809 - \$171,809	134	7
Waikato	\$292,511 - \$360,806	\$284,897 - \$555,963	83	43
Bay of Plenty	\$270,381 - \$349,536	\$226,892 - \$371,627	304	249
Gisborne	\$180,543 - \$247,106	\$189,570 - \$367,322	265	122
Hawkes Bay	\$142,105 - \$296,655	\$259,118 - \$300,563	253	146
Taranaki	\$109,336 - \$200,861	\$218,487 - \$218,487	32	3
Manawatu-Wanganui	\$100,053 - \$229,067	\$160,501 - \$335,962	37	72
Wairarapa Wellington	\$51,718 - \$51,718	\$161,605 - \$161,605	10	8
Tasman Nelson Marlborough	\$86,813 - \$219,000	\$94,846 - \$192,505	130	67
West Coast	-	-	-	-
Canterbury	\$137,217 - \$176,502	\$75,929 - \$176,156	28	49
Otago	\$158,462 - \$281,252	\$167,325 - \$186,518	24	13
Southland	-	-	-	-
New Zealand	\$144,890 - \$315,139	\$172,700 - \$339,022	1,716	913

Data: CoreLogic. Horticulture excluding vineyards. "Typical" levels based on lower and upper quartiles (middle 50% of the market). They do not represent the minimum or maximum rates in the market. Sales metrics for each year above are for the 12 months to 30 June.



Notable transactions



Lot 1 and 3 Pukeko Lane, Kerikeri

7.14ha Land area Sale price \$5,950,000 Price per ha \$833,333 Contact Alan Kerr



446 O'Regan Road, Ngahinapouri Land area 4.50ha Sale price \$2,500,000 Price per ha \$555,556

Contact

SOLD

51 Ringer Road, Matangi Land area Sale price Price per ha Scott Macdonald Contact

SOLD

8.57ha \$3,500,000 \$408,401 Mike Fraser-Jones, **Snow Williams**



194B Allport Road, Paengaroa

Land area 7.57ha Sale price \$10,090,000 Price per ha \$1,332,893 Contact Snow Williams



345 Brown Road, Te Puke

Land area 6.49ha Sale price Price per ha \$970,724 Contact Snow Williams

SOLD

\$6,300,000

SOLD **Boundary** lin

47 Penderel Road, Paengaroa

Land area 9.96ha Sale price Price per ha Contact

\$5,900,000 \$592,369 Snow Williams



792 No 2 Road, Te Puke

Land area 15.33ha Sale price \$3,775,000 Price per ha \$246,249 Contact **Snow Williams**



84 Jensen Road, Omanawa

3.31ha Land area Sale price \$3,150,000 Price per ha \$951,662 Contact Phil Mangos



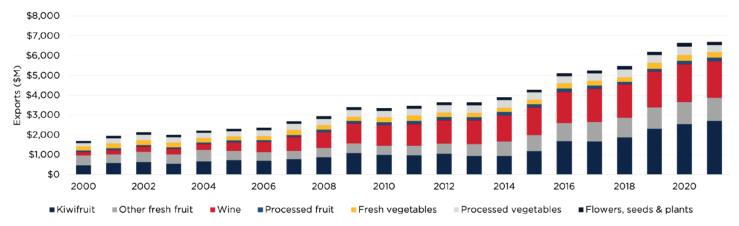
157 Riverpoint Road, Matawhero

Land area	4.34ha
Sale price	\$6,024,242
Price per ha	\$1,388,074
Contact	Simon Bousfield, Jacob Geuze

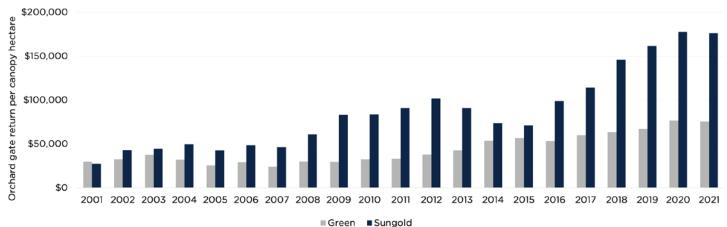
Note: "Price per CaHa" reflectes the sale price divided by Bayleys' assessment of price per Canopy Hectare (CaHa).

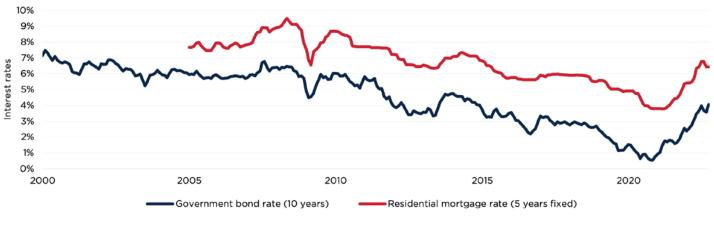
Market indicators

Horticulture exports



Orchard Gate Return (OGR) per hectare for Zespri Kiwifruit





Benchmark interest rates

Data: FreshFacts, RBNZ.

Nick Hawken

National Director Rural nick.hawken@bayleys.co.nz Chris Farhi Head of Insights, Data & Consulting chris.farhi@bayleys.co.nz

BAYLEYS REAL ESTATE LTD, AUCKLAND CENTRAL, LICENSED UNDER THE REA ACT 2008

Eos Li Analyst - Insights, Data & Consulting

Analyst – Insights, Data & Consulting eos.li@bayleys.co.nz

This publication is prepared by Bayleys Insights & Data. All opinions, statements and analyses expressed are based on information from sources which Bayleys Realty Group believes to be authentic and reliable. Bayleys issues no invitation to anyone to rely on the information contained herein and intends by this statement to exclude liability for any such opinions, statements and analyses. **All content is copyright Bayleys Realty Group 2022 and may not be reproduced without expressed permission**.

0800 BAYLEYS bayleys.co.nz/insightsanddata



ALTOGETHER BETTER

Residential / Commercial / Rural / Property Services